1169	
Sheet 1 of 1	

Rev: 07/01/20

POLES, HARDWARE, AND FRAMING ANCHORING



1169

ANCHORING

CONTAINS

1169-10	ANCHOR EXPANSION 10 IN WITH 3/4 IN ROD
1169-20	ANCHOR PLATE 24IN WITH 1 IN ROD
1169-30	ANCHOR HELIX, EXT, ADAPTER, HEAD
1169-31	ANCHOR SINGLE HELIX
1169-32	ANCHOR DOUBLE HELIX W/EXT & ADAPTER
1169-33	ANCHOR TRIPLE HELIX W/EXT & ADAPTER
1169-40	ANCHOR ROCK

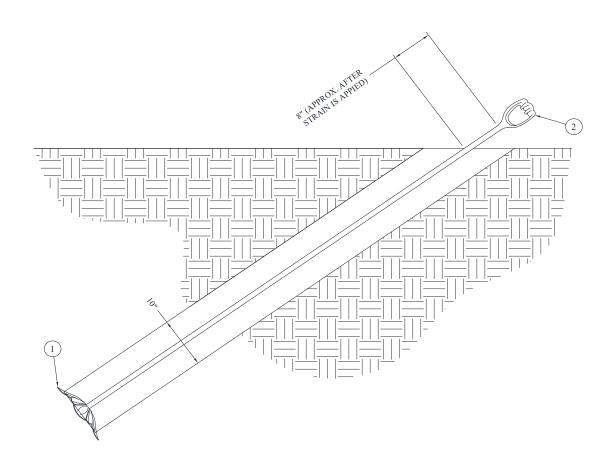
Sheet 1 of 2

Rev: 07/01/20

POLES, HARDWARE, AND FRAMING ANCHORS

ANCHOR EXPANSION 10 IN WITH 3/4 IN ROD (EXAMPLE: "BUST ANCHOR")





NOTES:

- I. THE ANGLE OF THE HOLE WILL VARY WITH THE DISTANCE FROM THE POLE. THE HOLE SHALL BE DRILLED AT AN ANGLE SUCH THAT THE INSTALLED ANCHOR WILL POINT TO THE TOP OF THE POLE.
- 2. THE ANCHOR ROD SHALL NOT BE BENT DURING INSTALLATION.
- ${\tt 3.\,DETERMINE\,LOCATION\,OF\,UNDERGROUND\,UTILITIES\,BEFORE\,DIGGING.}\\$
- 4. NEVER ATTACH PERSONAL PROTECTIVE GROUNDS TO GUYS OR ANCHOR RODS.
- 5. DIG A HOLE WITH A DIAMETER NO LARGER THAN THE UNEXPANDED ANCHOR. SIZE OF HOLE TO BE SAME AS UNEXPECTED ANCHOR.
- 6. INSERT ANCHOR AND ROD ASSEMBLY INTO THE HOLE. THEN POUND ON THE INNER EDGES OF THE ANCHOR PLATE UNTIL IT HAS FLATTENED OUT COMPLETELY. (PIPE, ANCHOR BUSTER, OR TAMP ARE RECOMMENDED.)
- 7. LENGTH AND ANGLE OF THE ANCHOR DETERMINÉS THE DEPTH OF THE HOLE. WHEN STRAIN IS APPLIED, THE EYE OF THE ROD SHOULD EXTEND APPROXIMATELY 8" ABOVE GROUND LEVEL TO PREVENT CORROSION OF GUY DEAD ENDS.
- 8. OUTER EDGES OF THE EXPANDED ANCHOR SHOULD PROTRUDE INTO UNDISTURBED SOIL.
- 9. COMPACT BACKFILL TO ORIGINAL CONDITION FOR PROPER INSTALLATION.
- 10. WHEN INSTALLING MULTIPLE ANCHORS, MAINTAIN AT LEAST 5'-0" OF SEPARATION BETWEEN ANCHORS.

1169-10-08

1169-10 Sheet 2 of 2

Rev: 07/01/20

POLES, HARDWARE, AND FRAMING ANCHORS

ANCHOR EXPANSION 10 IN WITH 3/4 IN ROD (EXAMPLE: "BUST ANCHOR")



CU

CU-ID CU-REF CU-DESCRIPTION

ANCEXP10INW3/4INX9FTROD 11691008 ANCHOR EXP 10 IN WITH 3/4 IN X 9 FT ROD

ID	PART NUM	PART DESC	QTY		CU-REF
1	0000006504	ANCHOR EXPANDING GUY	1	EA	11691008
2	0000006523	ROD ANCHOR 3/4 IN X 9 FT TRIPLE EYE	1	EA	11691008

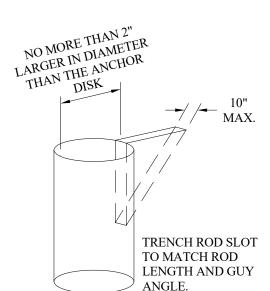
Sheet 1 of 2

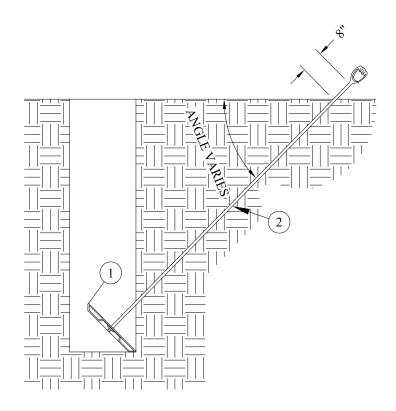
Rev: 07/01/20

POLES, HARDWARE, AND FRAMING ANCHORS

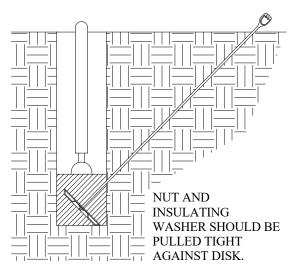
ANCHOR PLATE 24 IN WITH 1 IN ROD (EXAMPLE: "TUBCO")







1169-20-24



NOTES:

- 1. DRILL HOLE VERTICALLY NO MORE THAN 2" LARGER IN DIAMETER THAN THE ANCHOR DISK.
- 2. DIG THE TRENCH FOR ANCHOR ROD NO MORE THAN 10" WIDE. KEEP IN LINE WITH THE GUY ATTACHMENT LOCATION.
- 3. COVER DISK WITH EXCAVATION SPOILS UNTIL IT HAS BEEN PROPERLY INSTALLED AND ALIGNED. IF THE ROD IS BENT, THE INTEGRITY OF THE INSTALLATION WILL BE COMPROMISED.
- 4. COMPACT BACKFILL TO ORIGINAL CONDITION FOR PROPER INSTALLATION.

Sheet 2 of 2

Rev: 07/01/20

POLES, HARDWARE, AND FRAMING ANCHORS

ANCHOR PLATE 24 IN WITH 1 IN ROD (EXAMPLE: "TUBCO")

AUSTIN ENERGY

CU

CU-ID CU-REF CU-DESCRIPTION

ANCPLT24INW1INX10FTROD 11692024 ANCHOR PLATE 24 IN WITH 1 IN X 10 FT ROD

II	PART NUM	PART DESC	QTY		CU-REF
1	0000006506	ANCHOR DISK 1 IN HOLE 24 IN ROUND	1	EA	11692024
2	0000006527	ROD ANCHOR 1 IN X 10 FT TRIPLE EYE PROTECTION	1	EA	11692024

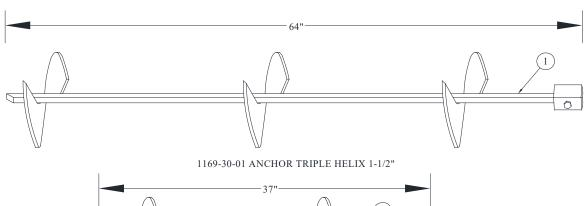
Sheet 1 of 2

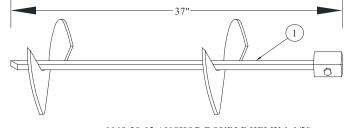
Rev: 07/01/20


POLES, HARDWARE, AND FRAMING ANCHORS

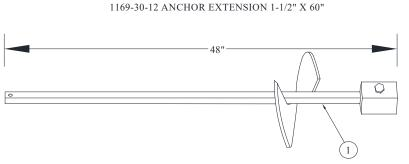
ANCHOR HELIX, EXTENSION, ADAPTER HEAD



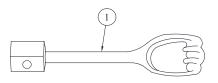












1169-30-21 ADAPTER HEAD 1-1/2" X 18"

Sheet 2 of 2

Rev: 07/01/20

POLES, HARDWARE, AND FRAMING ANCHORS ANCHOR HELIX, EXTENSION, ADAPTER HEAD



CU

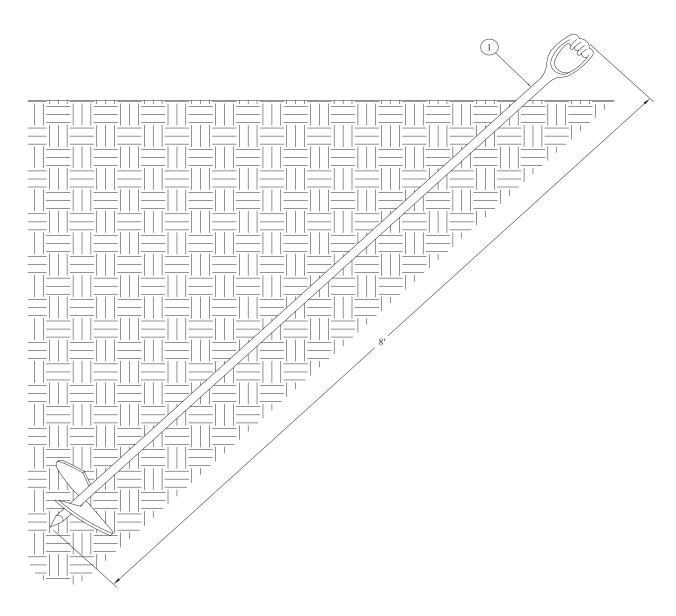
CU-ID		CU-REF	CU-DI	ESCRIP	PTION
ANCTPL	HELIX1 - 1/2IN	11693001 ANCHOR TRIPLE HI	ELIX 1-1/2 II	N	
ID	PART NUM	PART DESC	QTY		CU-REF
1	0000000643	ANCHOR TRPL 8-10-12 IN HLX 1-1/2IN SQ SHFT 7000 FT L	BS 1	EA	11693001
ANCDBI	HELIX1-1/2IN	11693002 ANCHOR DOUBLE H	HELIX 1-1/2	IN	
ID	PART NUM	PART DESC	QTY		CU-REF
1	0000018709	ANCHOR DBL 8-10 IN HLX 1-1/2 IN SQ SHAFT 7,000 FT LB	S 1	EA	11693002
ANCEXT	°1-1/2IN-3-1/2FT	HELIX EXTENSION	1-1/2 IN X 3	- 1/2 FT	
ID	PART NUM	PART DESC	QTY		CU-REF
1	0000000640	EXTENSION ANCHOR 1-1/2IN SQ SHFT 42IN LNGTH 7000 F LBS	T 1	EA	11693011
ANCEXT	1-1/2IN-5FT	11693012 HELIX EXTENSION	1-1/2 IN X 5	FT	
ID	PART NUM	PART DESC	QTY		CU-REF
1	0000000641	EXTENSION ANCHOR 1-1/2IN SQ SHFT 60IN LNGTH 7000 F LBS	T 1	EA	11693012
ANCEXT	1-3/4IN-4FT	11693017 HELIX EXTENSION	1-3/4IN SHA	AFT X 4FT	
ANCEXT	1-1/2-48IN	11693017 HELIX EXTENSION	1-1/2 IN X 4	8 IN	
ID	PART NUM	PART DESC	QTY		CU-REF
1	0000015532	EXTENSION ANCHR W/1 14IN HLX 1-3/4IN SQ SHFT 48IN LNGTH	1	EA	11693017
1	0000018710	EXTENSION ANCHR W/1 14IN HLX 1-1/2IN SQ SHFT 48IN LNGTH	1	EA	11693017
ADPTAN	C3EYE1 - 1/2IN	11693021 ADAPTOR ANCHOR	3 EYE 1-1/2	2 IN	
ID	PART NUM	PART DESC	QTY		CU-REF
1	0000000642	ADAPTER ANCHOR TRIPLE EYE 1-1/2IN SQ SHFT 7000 FT LBS	1	EA	11693021

Sheet 1 of 2

Rev: 07/01/20

POLES, HARDWARE, AND FRAMING **ANCHORS** ANCHOR SINGLE HELIX





- 1. HELIX OR POWER-INSTALLED SCREW ANCHORS MUST ALWAYS BE INSTALLED AT ANGLE.

 2. THE ENTIRE LENGTH MUST BE ALIGNED WITH THE GUY
- ATTACHMENT POINT ON THE POLE.
- 3. NEVER USE HEAD SECTION TO CORRECT THE ANGLE TO THE POLE FROM AN IMPROPERLY ALIGNED ANCHOR.

1169-31-02

1169-31 Sheet 2 of 2

Rev: 07/01/20

POLES, HARDWARE, AND FRAMING ANCHORS ANCHOR SINGLE HELIX



CU

CU-ID CU-REF CU-DESCRIPTION

ANCSGLHELIX 11693101 ANCHOR SINGLE HELIX

ID	PART NUM	PART DESC	QTY		CU-REF
1	0000015467	ANCHOR SCREW-IN 10 INCH DISK 1-1/4 X 96 ROD W/ TRIPLEYE	1	EA	11693101

Sheet 1 of 2

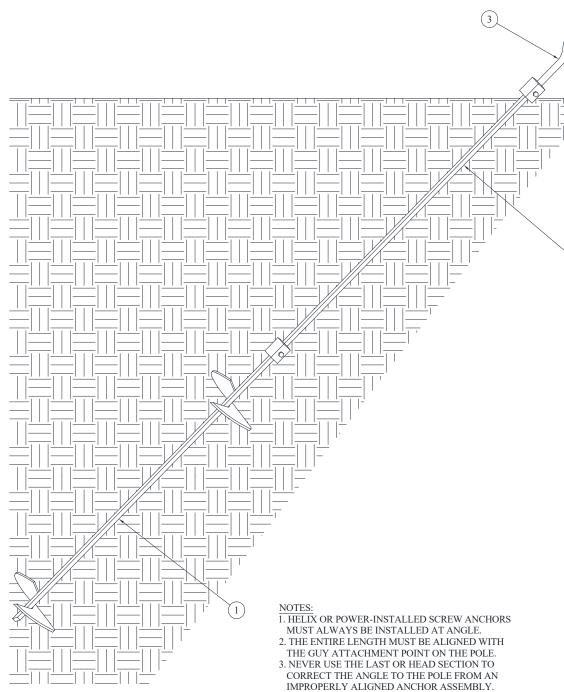
POLES, HARDWARE, AND FRAMING **ANCHORS**

ANCHOR DOUBLE HELIX WITH EXTENSION AND ADAPTER



(2)





1169-32-02

Sheet 2 of 2

Rev: 07/01/20

POLES, HARDWARE, AND FRAMING ANCHORS

ANCHOR DOUBLE HELIX WITH EXTENSION AND ADAPTER



CU

CU-ID CU-REF CU-DESCRIPTION

ANCDBLHELIXEXTADAPT 11693202 ANCHOR DBL HELIX WITH EXTENSION/ADAPTER

ID	PART NUM	PART DESC	QTY		CU-REF
1	0000000654	ANCHOR DBL 8-10 IN HLX 1-3/4IN SQ SHAFT 10,000 FT LBS	1	EA	11693202
2	000000655	EXTENSION ANCHOR 1-3/4IN SQ SHFT 37IN LNGTH 10K FT LBS	1	EA	11693202
3	0000000656	ADAPTER ANCHOR TRIPLE EYE 1-3/4IN SQ SHFT 10K FT LBS	1	EA	11693202

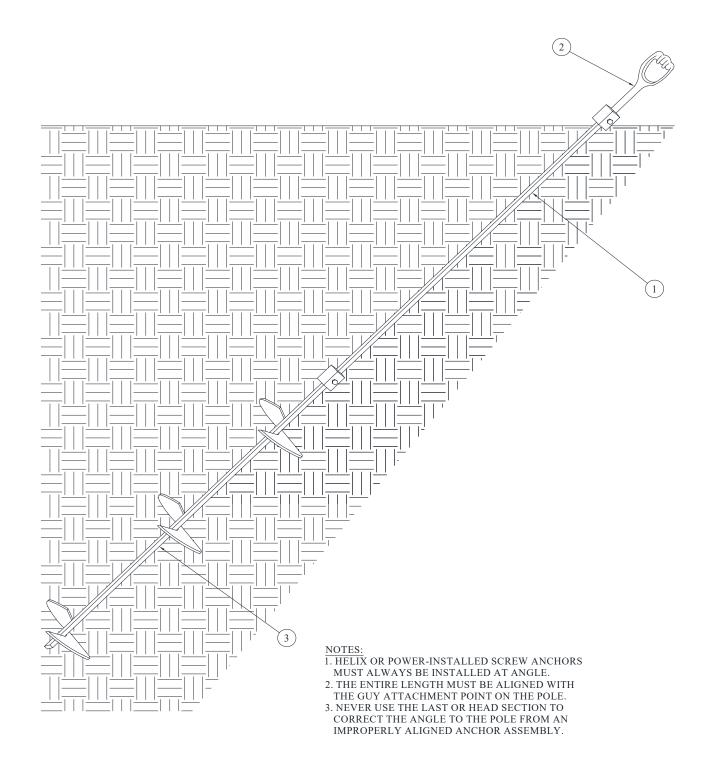
Sheet 1 of 2

POLES, HARDWARE, AND FRAMING ANCHORS

ANCHOR TRIPLE HELIX W/EXTENSION AND ADAPTER



Rev: 07/01/20



1169-33-03

1169-33 Sheet 2 of 2

Rev: 07/01/20

POLES, HARDWARE, AND FRAMING ANCHORS

ANCHOR TRIPLE HELIX W/EXTENSION AND ADAPTER



CU

CU-ID CU-REF CU-DESCRIPTION

ANCTPLHELIXEXTADAPT 11693303 ANCHOR TPL HELIX WITH EXTENSION/ADAPTER

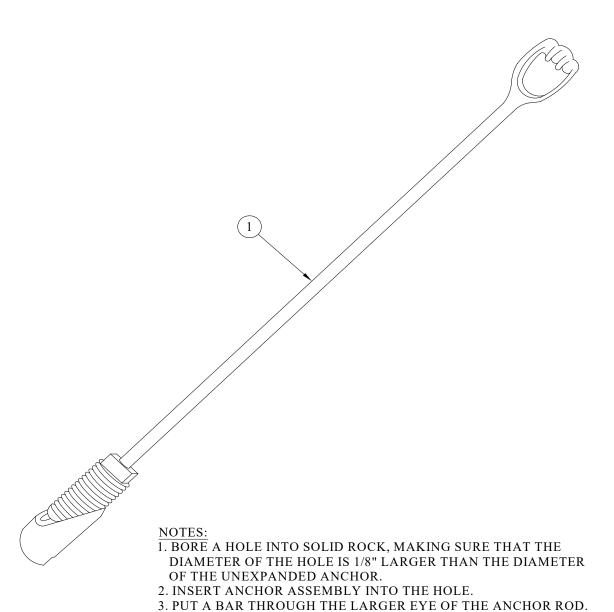
ID	PART NUM	PART DESC	QTY		CU-REF
1	0000000641	EXTENSION ANCHOR 1-1/2IN SQ SHFT 60IN LNGTH 7000 FT LBS	1	EA	11693303
2	0000000642	ADAPTER ANCHOR TRIPLE EYE 1-1/2IN SQ SHFT 7000 FT LBS	1	EA	11693303
3	0000000643	ANCHOR TRPL 8-10-12 IN HLX 1-1/2IN SQ SHFT 7000 FT LBS	1	EA	11693303

Sheet 1 of 2

Rev: 07/01/20

POLES, HARDWARE, AND FRAMING ANCHORS ANCHOR ROCK





1169-40-10 6' ROD 1169-40-11 8' ROD

AGAINST THE SIDES OF THE HOLE.

4. TURN THE ROD UNTIL THE ANCHOR IS FIRMLY EXPANDED

5. FILL THE ROD HOLE TO GROUND LEVEL WITH GROUT.

1169-40 Sheet 2 of 2

Rev: 07/01/20

POLES, HARDWARE, AND FRAMING ANCHORS ANCHOR ROCK



CU

CU-ID CU-REF CU-DESCRIPTION

ANCRK1-3/4INW3/4INX6FTROD 11694010 ANCHOR ROCK 1-3/4 IN W/3/4IN X 72 IN ROD

ID	PART NUM	PART DESC	QTY		CU-REF
1	0000001196	ANCHOR EXPANDING ROCK 1-3/4 IN X 2-3/8 IN	1	EA	11694010

ANCRK1-3/4INW3/4INX8FTROD 11694011 ANCHOR ROCK 1-3/4 IN W/3/4IN X 96 IN ROD

ID	PART NUM	PART DESC	QTY		CU-REF
1	0000001842	ANCHOR XPNDN ROCK ROD DIA 3/4IN L 96IN ANCHOR 1-3/4IN	1	EA	11694011